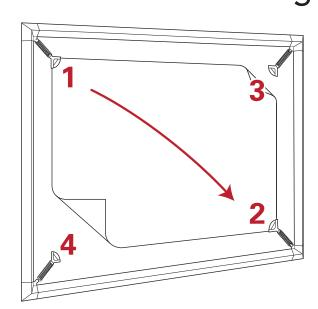
1

3

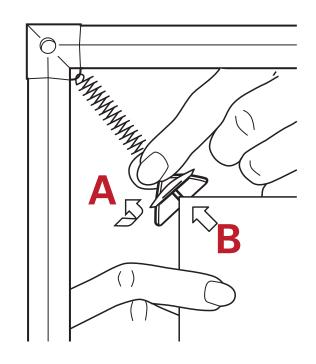
INSTALLING A POSTER

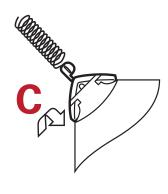
- A Attach the first corner.
- **B** Attach the opposite corner.
- C Attach the two remaining corners.



USING POSTER CLIPS

- A Lift the poster clip to a full 90° position.
- B Slide the poster corner into the clip.
- C Push the clip down to secure the poster.





4